

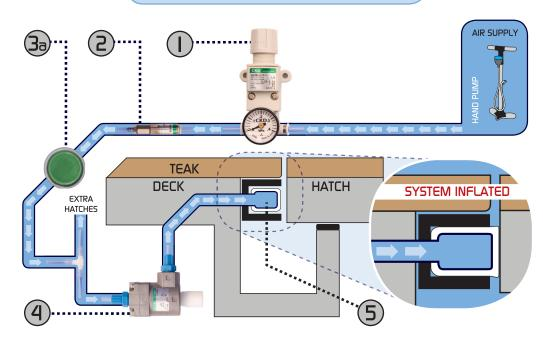




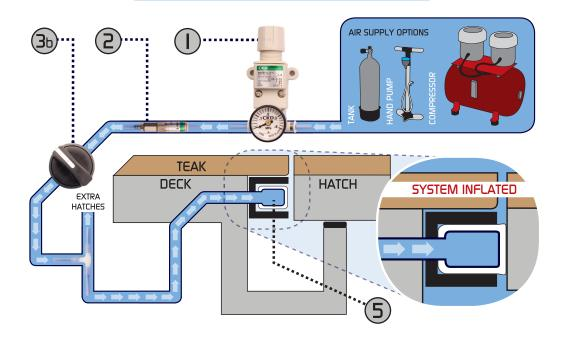
Technical Equipment Supplies phone: fax: marine, joinery and kitchen hardware specialists email:

+64 9 444 9914 +64 9 444 5799 info@technicalequipment.co.nz

RACING BOAT CONFIGURATION




PLEASURE BOAT CONFIGURATION



RTECH WATER TIGHT HATCH SYSTEM

- Creates water tight seal around Lazzerette and Cockpit hatches
- Water/Air tight fridge or freezer
- Simple push to fit pneumatic connections
- Fully automatic or manual operation
- Air supply from live air, scuba tank, small compressor or hand pump
- UV Stable silicone rubber inflatable seal
- Optional stainless steel or aluminium gutter frame
- Inflatable seal available in 2 sizes 1.6x1.6mm and 22x22mm



- REGULATOR The regulator controls the pressure coming in from your air supply
- **EXECUTE:** The check valve is a one way valve that prevents any air from travelling backwards through the system
- **39 PUSH-BUTTON SWITCH**
- **39 ROTARY ON/OFF SWITCH**
- **Q DUMP VALVE (optional)** The dump valve allows you to quickly empty the tubing for quick hatch opening
- **SILICONE TUBING**The tubing is made from hard wearing silicone. When inflated the tubing presses against the hatch creating a watertight seal